

Healthcare Services Sector Update

March 2021



Q Highlights

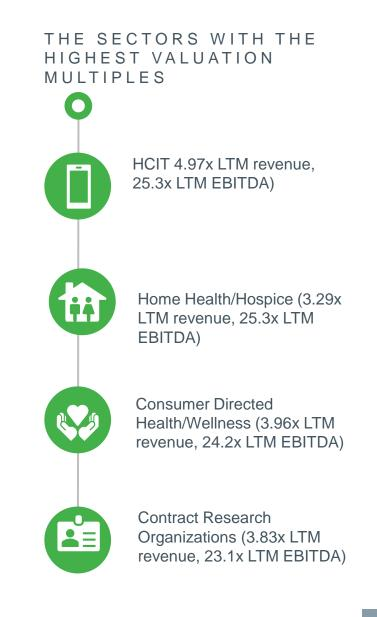
The **S&P Healthcare Services** Index increased by 2.6% over the last month, compared to the S&P 500 Index, which increased 1.8% over the same period.

Over the past month:

The sectors that experienced the most growth were Home Medical Equipment (up 19.8%), Distribution (up 15.4%) and Skilled Nursing (up 14.0%).

The sectors that experienced the largest decline were Telemedicine (down 19.2%), Consumer Directed Health/Wellness (down 15.1%) and HCIT (down 3.9%).

The current average Last Twelve Months (LTM) revenue and LTM EBITDA multiples for the healthcare services industry overall are 2.02x and 10.7x, respectively.



Healthcare Services Sector Update...

Market Sector	No. of Equity		Average % Change		LTM Multiples		Earnings Ratio		PEG Ratio
	Companies	Mkt. Value (\$mn)	1 m o	12 m o	Rev	EBITDA	LTM	2021E	2021E
Providers									
Acute Care Hospitals	4	\$82,036	9.5%	113.5%	1.39x	10.1x	11.6x	13.3x	1.6x
Assisted/Independent Living	3	1,383	3.3%	111.8%	1.76x	13.6x	11.0x	24.5x	NM
Behavioral Health	3	20,595	2.3%	63.5%	0.43x	21.1x	36.2x	27.6x	1.9x
Dialysis Services	2	33,350	6.2%	23.0%	1.87x	9.7x	16.9x	13.1x	0.9x
Healthcare Staffing	2	3,946	2.5%	34.4%	1.25x	19.0x	49.8x	17.9x	1.6x
Home Health/Hospice	8	33,832	2.4%	49.2%	3.29x	25.3x	35.8x	35.5x	2.6x
Rehabilitation	4	14,754	3.4%	75.7%	4.89x	16.7x	29.5x	26.6x	2.0x
Skilled Nursing	2	6,275	14.0%	122.6%	1.78x	18.0x	29.7x	27.2x	1.8x
Providers – Other	4	5,887	10.3%	318.6%	5.21x	18.6x	NM	30.2x	NM
Payors/Managed Care									
Commercial Managed Care	5	\$581,580	13.2%	47.6%	2.95x	12.0x	17.6x	16.6x	1.4x
Government Managed Care	3	54,924	8.2%	21.9%	1.77x	10.0x	20.6x	15.2x	1.4x
Specialty Managed Care	2	1,299,316	0.1%	0.3%	0.51x	6.7x	14.7x	14.6x	NM
Consumer Directed Health/Wellness	4	\$7,429	(15.1%)	70.6%	3.96x	24.2x	19.2x	31.5x	0.8x
Telemedicine	2	\$31,889	(19.2%)	15.0%	NM	NM	NM	NM	NM
НСІТ	26	\$101,067	(3.9%)	54.3%	4.97x	25.3x	30.9x	28.1x	2.2x
Other Outsourced Services									
Care Management/Third-Party Administrator	4	\$9,738	10.3%	39.9%	1.78x	15.4x	32.5x	21.6x	1.1x
Clinical Laboratories	9	73,006	5.2%	111.5%	3.20x	11.9x	14.2x	15.7x	0.9x
Contract Research Organizations	6	92,950	2.6%	89.6%	3.83x	23.1x	37.9x	25.0x	1.7x
Hospital Vendors	4	8,532	2.9%	34.9%	2.65x	12.2x	21.2x	26.8x	2.6x
Product									
Distribution	7	\$92,933	15.4%	51.2%	1.05x	13.4x	21.5x	15.4x	1.3x
Home Medical Equipment	5	\$5,902	19.8%	114.6%	2.71x	15.0x	6.7x	34.1x	0.3x
Healthcare REITS	15	\$99,216	2.6%	51.9%	12.14x	19.0x	29.8x	33.5x	NM

Healthcare Services Sector Update ...

Market Indiana	Value at				
Market Indices	3/31/2021	1 m o	YTD	12 m o	36 m o
S&P 500	3,972.9	1.8%	5.8%	53.7%	50.4%
NASDAQ Composite Index	13,246.9	(2.5%)	2.8%	72.0%	87.5%
Russell 2000 Index	2,220.5	(2.4%)	12.4%	92.6%	45.2%
S&P Composite 1500 Health Care Facilities (Sub Ind)	471.4	5.7%	11.9%	97.3%	77.5%
S&P Composite 1500 Health Care Providers & Services (Industry)	1,262.4	9.6%	8.5%	47.1%	55.6%
S&P Composite 1500 Managed Health Care (Sub Ind)	2,255.7	10.7%	6.6%	45.4%	65.8%
S&P Health Care Services Select Industry Index	16,206.5	2.6%	9.8%	84.3%	73.6%

Interest Rates	Value at 3/31/2021	1 m o ago	3 m o ago	12 m o ago
LIBOR - USD - 6 months	0.21%	0.20%	0.26%	1.20%
U.S. Treasury - 2 years	0.16%	0.13%	0.13%	0.23%
U.S. Treasury - 5 years	0.94%	0.71%	0.36%	0.37%
U.S. Treasury - 10 years	1.74%	1.45%	0.91%	0.63%
U.S. Treasury - 30 years	2.42%	2.22%	1.64%	1.29%
U.S. Prime Rate	3.25%	3.25%	3.25%	3.25%

	No. of		% Total	% Ag.	Average Stock Performance			
Capitalization Profile	Co's	Mkt. Value	No. of Co's	Mkt. Value	1 m o	YTD	12 m o	36 m o
> \$5 billion	50	\$1,238,075	40.3%	90.0%	3.6%	4.8%	71.0%	97.8%
\$1 billion - \$5 billion	48	126,742	38.7%	9.2%	3.1%	10.4%	121.5%	123.5%
\$250 million - \$1 billion	17	9,768	13.7%	0.7%	3.2%	19.7%	107.2%	135.3%
\$100 million - \$250 million	4	899	3.2%	0.1%	2.0%	27.6%	163.4%	148.4%
< \$100 million	5	275	4.0%	0.0%	(2.5%)	54.9%	119.2%	(33.2%)
Total/Average (\$mn)	124	\$1,375,759	100.0%	100.0%	1.9%	23.5%	116.5%	94.3%

Healthcare Services Market Performance



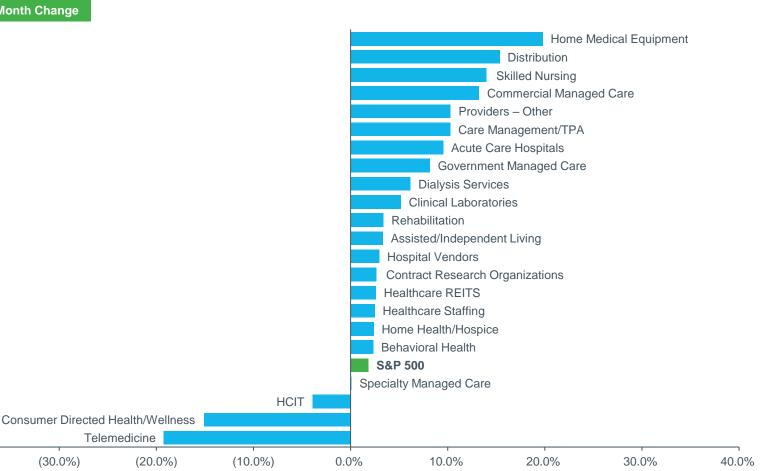
Healthcare Services Sector Change ...

Telemedicine

(30.0%)

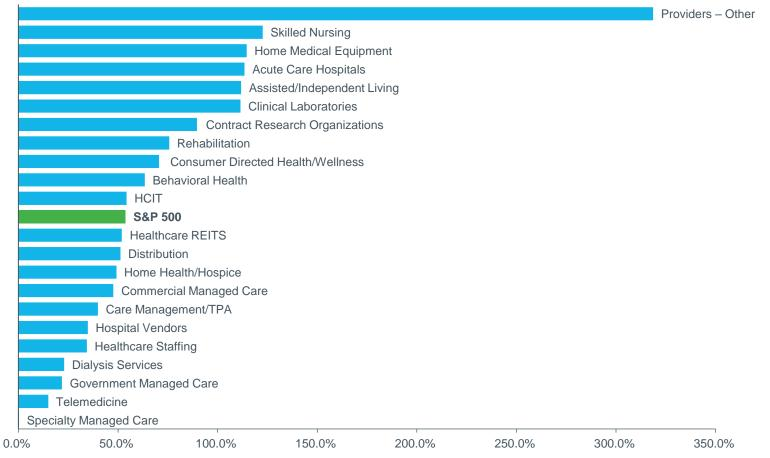
Average % - 1 Month Change

(40.0%)



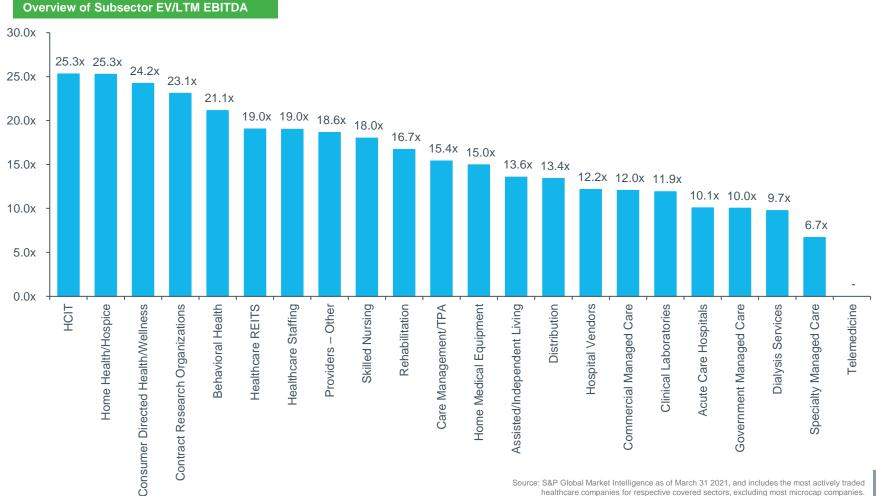
Healthcare Services Sector Change ...

Average % - 12 Month Change



Source: S&P Global Market Intelligence as of March 31 2021, and includes the most actively traded healthcare companies for respective covered sectors, excluding most microcap companies.

Healthcare Services **Multiples**



Healthcare SPAC Overview ...

SPAC	Equity Date					
	Mkt. Value (\$mm)	Target	IPO	Liquidation	Description of Target	Sponsor
Alpha Healthcare Acquisition Corp.	\$139	Humacyte, Inc.	9/17/20	9/17/22	Humacyte, Inc., a medical research, discovery, and development company, develops and commercializes a proprietary technology based on human tissue-based products.	AHAC Sponsor, Mizuho Securities
ARYA Sciences Acquisition Corp III	\$264	Nautilus Biotechnology, Inc.	8/6/20	8/6/22	Nautilus Biotechnology, Inc. operates as biotech company that develops a platform using computational techniques, cloud computing, AI technologies, and blood tests to detect cancer.	Perceptive Advisors LLC
Big Rock Partners Acquisition Corp.	\$95	NeuroRx, Inc.	11/20/17	4/23/21	NeuroRx, Inc. operates as a clinical stage-small molecule pharmaceutical company w hich develops novel therapeutics for the treatment of central nervous system disorders.	Big Rock Partners, LLC (Richard Akerman)
CM Life Sciences II Inc.	\$442	SomaLogic, Inc.	2/22/21	2/22/23	SomaLogic, Inc. discovers, develops, and commercializes life science research tools and clinical diagnostic products for biological and medical science applications.	CMLS Holdings II (Eli Casdin, Keith Meister)
CM Life Sciences, Inc.	\$824	Sema4	9/1/20	9/1/22	Mount Sinai Genomics, Inc., doing business as Sema4, develops tests to improve the diagnosis, treatment, and prevention of disease.	Casdin Capital, Corvex Management
Deerfield Healthcare Technology Acquisitions Corp.	\$218	CareMax Medical Group, L.L.C.	7/16/20	7/17/22	CareMax Medical Group, L.L.C. ow ns and operates medical clinic providing primary care.	Deerfield Management Company, L.P.
Falcon Capital Acquisition Corp.	\$430	Sharecare, Inc.	9/21/20	9/21/22	Sharecare, Inc. provides an online health and wellness engagement platform that provides consumers with a personal results-oriented experience by connecting them to health resources and programs.	Ariliam Group, Eagle Equity Partners
Fortress Value Acquisition Corp. II	\$430	ATI Holdings, Inc.	8/12/20	8/12/22	ATI Holdings, Inc. provides rehabilitation services.	Fortress Credit
GigCapital2, Inc.	\$217	UpHealth, Inc./Cloudbreak LLC	6/5/19	3/10/21	UpHealth, Inc./Cloudbreak LLC comrprises digital healthcare services.	Altium Capital Management LP
GX Acquisition Corp.	\$362	Celularity Inc.	5/20/19	5/20/21	Celularity Inc., a biopharmaceutical company, develops placental- derived off-the-shelf therapeutic and cellular medicines for cancer, infectious diseases, and degenerative diseases.	GX Sponsor LLC (Trimaran Capital)

Healthcare SPAC Overview ...

SPAC	Equity		Date			
	Mkt. Value (\$mm)	Target	IPO	Liquidation	Description of Target	Sponsor
HighCape Capital Acquisition Corp.	\$176	Quantum-Si incorporated	9/3/20	3/4/22	Quantum-Si incorporated operates first next-generation protein sequencing platform for healthcare industries.	High Cape Capital (Kevin Rakin)
Hudson Executive Investment Corp.	\$513	Groop Internet Platform Inc.	6/9/20	6/9/22	Groop Internet Platform Inc., doing business as Talkspace, operates an online platform that connects users and therapist for one-on-one discussions, chats, and video interfaces.	Hec Sponsor LLC (Doug Braunstein, Doug Bergeron)
Leisure Acquisition Corp.	\$81	Ensysce Biosciences, Inc.	5/13/20	5/14/22	Ensysce Biosciences, Inc. operates as a biotechnology company that develops abuse-resistant drug technologies.	Jaw s Sponsor LLC (Barry Sternlicht)
Longevity Acquisition Corporation	\$35	4D pharma plc	8/28/18	5/29/21	4D pharma plc, together with its subsidiaries, engages in the research, development, and production of live biotherapeutic products.	BIP GP LLC (Weiss Asset Management)
Motion Acquisition Corp.	\$142	Ambulnz, Inc.	10/15/20	10/15/22	Ambulnz, Inc., doing business as DocGo, Inc., provides last-mile telehealth and integrated medical mobility services for health care providers in the United States and the United Kingdom.	Motion Acquisition
Sandbridge Acquisition Corporation	\$285	Ow let Baby Care Inc.	9/15/20	9/15/22	Ow let Baby Care Inc. develops and manufactures a monitor that tracks babies breathing and heart rate.	Sandbridge Capital, LLC, PIMCO
Therapeutics Acquisition Corp.	\$183	Point Biopharma Inc.	7/8/20	7/8/22	Point Biopharma Inc. engages in the development and commercialization of radioligand therapies for the treatment of cancer.	RA Capital Management
Union Acquisition Corp. II	\$251	Procaps S.A.	10/18/19	4/17/21	Procaps S.A. engages in manufacturing pharmaceutical products and nutraceutical solutions.	Union Acquisition Group (Juan Sartori, Kyle Bransfield)
Vesper Healthcare Acquisition Corp.	\$621	Edge Systems, LLC	9/29/20	9/29/22	Edge Systems, LLC designs, develops, manufactures, markets, and sells aesthetic technologies and products.	BLS Investor Group LLC (Bernard Schwartz)
VG Acquisition Corp.	\$646	23andMe, Inc.	10/1/20	10/1/22	23andMe, Inc. provides consumer genetics and research services.	Virgin Group

SPACs Actively Seeking Healthcare Targets ...

SPAC	Equity	C	Date	
	Mkt. Value (\$mm)	IPO	Liquidation	Sponsor
AGBA Acquisition Limited	\$56	5/14/19	5/16/21	Agba Holding Limited
Amplitude Healthcare Acquisition Corporation	124	9/29/20	9/29/22	Amplitude Healthcare Holdings Llc
CA Healthcare Acquisition Corp.	121	1/26/21	1/26/23	Covington Associates, Pleasant Bay Capital Partners
Capstar Special Purpose Acquisition Corp.	337	7/2/20	7/2/22	Capstar Partners, PIMCO
CF Acquisition Corp. IV	621	12/22/20	12/22/22	Cantor Fitzgerald & Co.
Chardan Healthcare Acquisition 2 Corp.	108	4/24/20	4/24/22	Chardan Capital Markets
CHP Merger Corp.	372	11/21/19	11/20/21	Concord Health Partners
DFP Healthcare Acquisitions Corp.	286	3/11/20	3/11/22	Deerfield Management Company, L.P.
Edoc Acquisition Corp.	118	11/9/20	8/9/22	American Physicians LLC
EQ Health Acquisition Corp.	266	1/29/21	2/19/23	EQ Health Sponsor Group, FS Investments
Galileo Acquisition Corp.	174	10/18/19	7/17/21	Galileo Founders Gp Corp.
Golden Arrow Merger Corp.	311	3/16/21	3/16/23	Golden Arrow Sponsor (Timothy Babich, Jacob Doft)

SPACs Actively Seeking Healthcare Targets ..

SPAC	Equity Date			
	Mkt. Value (\$mm)	IPO	Liquidation	Sponsor
Health Assurance Acquisition Corp.	563	11/12/20	11/12/22	HAAC Sponsor, LLC
Healthcare Capital Corp.	332	1/14/21	1/14/23	Healthcare Capital Sponsor (David Milch)
Healthcare Services Acquisition Corporation	401	12/22/20	12/22/22	BlackRock, Inc.
Islew orth Healthcare Acquisition Corp.	247	2/24/21	8/25/22	Islew orth Healthcare Sponsor (Allen Weiss)
LifeSci Acquisition II Corp.	102	11/20/20	11/20/22	LifeSci Capital LLC
Malacca Straits Acquisition Company Limited	173	7/15/20	1/13/22	Malacca Straits Management Company Limited
NextGen Acquisition Corporation	465	10/6/20	10/6/22	Nextgen Sponsor (George Mattson, Gregory Summe)
Research Alliance Corp. II	191	3/18/21	3/18/23	RA Capital
Revolution Healthcare Acquisition Corp.	528	3/17/21	3/17/21	General Catalyst, ARCH Venture Partners
Roth CH Acquisition II Co.	145	12/10/20	6/10/22	Roth Capital, Craig-Hallum
SCP & CO Healthcare Acquisition Company	277	1/21/21	1/21/23	SCP & CO Sponsor, LLC
Viveon Health Acquisition Corp.	247	12/23/20	3/24/22	Viveon Health LLC

Appendix | Selcted Companies

Acute Care Hospitals (4)

Community Health Systems, Inc. (NYSE:CYH), HCA Healthcare, Inc. (NYSE:HCA), Tenet Healthcare Corporation (NYSE:THC), Universal Health Services, Inc. (NYSE:UHS)

Assisted/Independent Living (3)

Brookdale Senior Living Inc. (NYSE:BKD), Capital Senior Living Corporation (NYSE:CSU), Five Star Senior Living Inc. (NasdaqCM:FVE)

Behavioral Health (3)

Acadia Healthcare Company, Inc. (NasdaqGS:ACHC), Magellan Health, Inc. (NasdaqGS:MGLN), Oak Street Health, Inc. (NYSE:OSH)

Dialysis Services (2)

DaVita Inc. (NYSE:DVA), Fresenius Medical Care AG & Co. KGaA (DB:FME)

Healthcare Staffing (2)

AMN Healthcare Services, Inc. (NYSE:AMN), Cross Country Healthcare, Inc. (NasdaqGS:CCRN)

Home Health/Hospice (8)

Addus HomeCare Corporation (NasdaqGS:ADUS), Amedisys, Inc. (NasdaqGS:AMED), Chemed Corporation (NYSE:CHE), InnovAge Holding Corp. (NasdaqGS:INNV), LHC Group, Inc. (NasdaqGS:LHCG), ModivCare Inc. (NasdaqGS:MODV), Option Care Health, Inc. (NasdaqGS:OPCH), Pennant Group, Inc. (NasdaqGS:PNTG)

Rehabilitation (4)

Encompass Health Corporation (NYSE:EHC), The Joint Corp. (NasdaqCM:JYNT), Select Medical Holdings Corporation (NYSE:SEM), U.S. Physical Therapy, Inc. (NYSE:USPH)

Skilled Nursing (2)

National HealthCare Corporation (AMEX:NHC), The Ensign Group, Inc. (NasdaqGS:ENSG)

Providers – Other (4)

1Life Healthcare, Inc. (NasdaqGS:ONEM), MEDNAX, Inc. (NYSE:MD), RadNet, Inc. (NasdaqGM:RDNT), Surgery Partners, Inc. (NasdaqGS:SGRY)

Commercial Managed Care (5)

Anthem, Inc. (NYSE:ANTM), Cigna Corporation (NYSE:CI), Humana Inc. (NYSE:HUM), Progyny, Inc. (NasdaqGS:PGNY), UnitedHealth Group Incorporated (NYSE:UNH)

Government Managed Care (3)

Alignment Healthcare, Inc. (NasdaqGS:ALHC), Centene Corporation (NYSE:CNC), Molina Healthcare, Inc. (NYSE:MOH)

Specialty Managed Care (2)

Assurant, Inc. (NYSE:AIZ), Triple-S Management Corporation (NYSE:GTS)

Consumer Directed Health and Wellness (4)

Benefitfocus, Inc. (NasdaqGM:BNFT), Castlight Health, Inc. (NYSE:CSLT), HealthEquity, Inc. (NasdaqGS:HQY), Tivity Health, Inc. (NasdaqGS:TVTY)

Appendix | Selcted Companies

Telemedicine (2)

American Well Corporation (NYSE:AMWL), Teladoc Health, Inc. (NYSE:TDOC)

HCIT (26)

1Life Healthcare, Inc. (NasdaqGS:ONEM), Accolade, Inc. (NasdaqGS:ACCD), Allscripts Healthcare Solutions, Inc. (NasdaqGS:MDRX), Cerner Corporation (NasdaqGS:CERN), Certara, Inc. (NasdaqGS:CERT), Change Healthcare Inc. (NasdaqGS:CHNG), Computer Programs and Systems, Inc. (NasdaqGS:CPSI), Craneware plc (AIM:CRW), Evolent Health, Inc. (NYSE:EVH), GoodRx Holdings, Inc. (NasdaqGS:GDRX), Health Catalyst, Inc. (NasdaqGS:HCAT), HealthStream, Inc. (NasdaqGS:HSTM), Inovalon Holdings, Inc. (NasdaqGS:INOV), Medica Group Plc (LSE:MGP), NantHealth, Inc. (NasdaqGS:NH), National Research Corporation (NasdaqGS:NRC), NextGen Healthcare, Inc. (NASDAQ:NXGN), Olink Holding AB (publ) (NasdaqGM:OLK), Omnicell, Inc. (NasdaqGS:OMCL), OptimizeRx Corporation (NASDAQ: OPRX), Phreesia, Inc. (NYSE:PHR), Premier, Inc. (NasdaqGS:PINC), R1 RCM Inc. (NasdaqGS:RCM), Signify Health, Inc. (NYSE:SGFY), Streamline Health Solutions, Inc. (NasdaqCM:STRM), Tabula Rasa HealthCare, Inc. (NasdaqGM:TRHC)

Care Management/TPA (4)

CorVel Corporation (NasdaqGS:CRVL), Crawford & Company (NYSE:CRD.B), eHealth, Inc. (NasdaqGS:EHTH), Maximus, Inc. (NYSE:MMS)

Clinical Laboratories (9)

Biodesix, Inc. (NasdaqGM:BDSX), Fulgent Genetics, Inc. (NasdaqGM:FLGT), Invitae Corporation (NYSE:NVTA), Laboratory Corporation of America Holdings (NYSE:LH), Progenity, Inc. (NasdaqGM:PROG), Psychemedics Corporation (NasdaqCM:PMD), Quest Diagnostics Incorporated (NYSE:DGX), Sonic Healthcare Limited (ASX:SHL), Sotera Health Company (NasdaqGS:SHC)

Contract Research Organizations (6)

Charles River Laboratories International, Inc. (NYSE:CRL), ICON Public Limited Company (NasdaqGS:ICLR), Syneos Health, Inc. (NasdaqGS:SYNH), PPD (NasdaqGS:PPD), PRA Health Sciences, Inc. (NasdaqGS:PRAH), IQVIA Holdings Inc. (NYSE:IQV)

Hospital Vendors (4)

American Shared Hospital Services (AMEX:AMS), Healthcare Services Group, Inc. (NasdaqGS:HCSG), Sharps Compliance Corp. (NasdaqCM:SMED), Stericycle, Inc. (NasdaqGS:SRCL)

Distribution (7)

AdaptHealth Corp. (NasdaqCM:AHCO), AmerisourceBergen Corporation (NYSE:ABC), Cardinal Health, Inc. (NYSE:CAH), Henry Schein, Inc. (NasdaqGS:HSIC), McKesson Corporation (NYSE:MCK), Owens & Minor, Inc. (NYSE:OMI), Patterson Companies, Inc. (NasdaqGS:PDCO)

Home Medical Equipment (5)

AdaptHealth Corp. (NasdaqCM:AHCO), Apria, Inc. (NasdaqGS:APR), Great Elm Group, Inc. (NasdaqGS:GEG), Protech Home Medical Corp. (TSXV:PTQ), Viemed Healthcare, Inc. (TSX:VMD)

Healthcare REITs (15)

CareTrust REIT, Inc. (NasdaqGS:CTRE), Community Healthcare Trust Incorporated (NYSE:CHCT), Healthcare Realty Trust Incorporated (NYSE:HR), Healthcare Trust of America, Inc. (NYSE:HTA), LTC Properties, Inc. (NYSE:LTC), Medical Properties Trust, Inc. (NYSE:MPW), National Health Investors, Inc. (NYSE:NHI), New Senior Investment Group Inc. (NYSE:SNR), Omega Healthcare Investors, Inc. (NYSE:OHI), Physicians Realty Trust (NYSE:DOC), Sabra Health Care REIT, Inc. (NasdaqGS:SBRA), Diversified Healthcare Trust (NasdaqGS:DHC), Universal Health Realty Income Trust (NYSE:UHT), Ventas, Inc. (NYSE:VTR), Welltower Inc. (NYSE:WELL)

For the detailed March trading multiples for individual healthcare services companies, please contact one of our professionals below.

Brooks Dexter

Managing Director Head of Healthcare M&A Los Angeles +1 310 850 8714 brooks.dexter@duffandphelps.com

Eric Coburn

Managing Director New York +1 917 692 6283 eric.coburn@duffandphelps.com

Philip Smith

Managing Director Minneapolis +1 612 590 1956 philip.smith@duffandphelps.com

Jordan Lampos

Director Dallas +1 818 665 9637 jordan.lampos@duffandphelps.com

Priyanka Sharma

Director New York +1 917 455 8308 priyanka.sharma@duffandphelps.com

Peter Machmeier

Vice President Minneapolis +1 612 849 3792 peter.machmeier@duffandphelps.com

Cray Yoo

Vice President Los Angeles +1 310 498 2500 cray.yoo@duffandphelps.com

About Duff & Phelps, A Kroll Business

For nearly 100 years, Duff & Phelps has helped clients make confident decisions in the areas of valuation, real estate, taxation and transfer pricing, disputes, M&A advisory and other corporate transactions. For more information, visit <u>www.duffandphelps.com</u>.

About Kroll

Kroll is the world's premier provider of services and digital products related to governance, risk and transparency. We work with clients across diverse sectors in the areas of valuation, expert services, investigations, cyber security, corporate finance, restructuring, legal and business solutions, data analytics and regulatory compliance. Our firm has nearly 5,000 professionals in 30 countries and territories around the world. For more information, visit <u>www.kroll.com</u>.

M&A advisory, capital raising and secondary market advisory services in the United States are provided by Duff & Phelps Securities, LLC. Member FINRA/SIPC. Pagemill Partners is a Division of Duff & Phelps Securities, LLC. M&A advisory, capital raising and secondary market advisory services in the United Kingdom are provided by Duff & Phelps Securities Ltd. (DPSL), which is authorized and regulated by the Financial Conduct Authority. Valuation Advisory Services in India are provided by Duff & Phelps India Private Limited under a category 1 merchant banker license issued by the Securities and Exchange Board of India.

© 2021 Kroll, LLC. All rights reserved. Duff & Phelps is a trade name for Kroll, LLC and its affiliates.